## FLAGSHIP PROJECT

# Successfully combining CO<sub>2</sub> storage and geothermal heat extraction

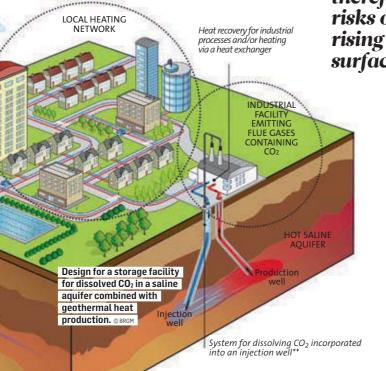


Christophe KERVEVAN Project manager

Storing dissolved  $CO_2$  in saline aquifers close to industrial emissions sources is the idea being investigated by the  $CO_2$ Dissolved project as a promising alternative to large scale storage.

hile there is no doubt that geological storage of CO2 is necessary to cut atmospheric greenhouse gas emissions, the implementation, safety and monitoring conditions required raise scientific, technical, economic and social issues that are slowing its development in

the short term. Storing CO<sub>2</sub> on a small scale close to the emission sources would be an additional and possibly alternative solution. The 3-year ANR CO<sub>2</sub>Dissolved project explored this possibility.



"Storing dissolved  $CO_2$  in an aquifer avoids the formation of a gas bubble and therefore the risks of gas rising to the surface"\_\_\_\_ With 7 partners<sup>\*</sup> co-ordinated by the BRGM, the project demonstrated the feasibility of combining the storage of dissolved CO<sub>2</sub> in an aquifer with the extraction of geothermal heat.

As project manager Christophe Kervévan explains, "This solution has several advantages. The idea is to store the CO2 produced by an industrial facility on the same site by injecting it in dissolved form into an underlying deep saline aquifer. The water is pumped up and subsequently reinjected with the dissolved CO2 through one "injection" and one "production" well, similar to the geothermal doublets used to supply heating networks."

*In situ* CO<sub>2</sub> storage would reduce both the costs and risks of transporting the gas, which, in addition to heat recovery, makes this an attractive solution, subject to the existence of suitable aquifers in the right location and proper control of the process.

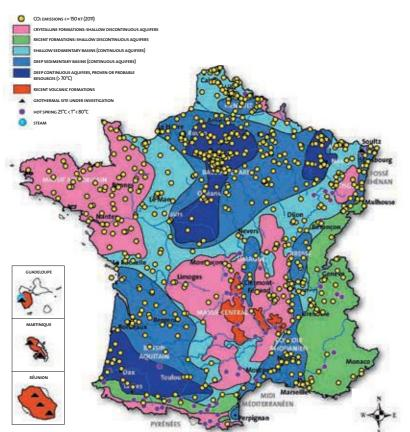
#### Feasibility and risk control

Because CO2 is only is soluble in brine within certain limits, and because of the standard flow rates in geothermal doublets (250-350 m<sup>3</sup>/h in the Paris Basin), this is a relevant solution for small-scale industrial emissions of CO2 (< 150 000 t/year). The storage sites targeted are deep aquifers (1 500 - 2 500 m) with temperatures in the region of 60 to 80°C. In France, 650 potentially compatible industrial sites (accounting for 25% of emissions in France) have been identified.

"Our American partners have developed an innovative CO2 capturing process in which water is the only solvent", says C. Kervévan. "Possibilities for integrating this process into the CO2Dissolved system have been investigated, and depend on CO2 concentrations in flue gases and the possible need for separation prior to injection. Unlike large-scale sto-

### **Geological storage**

Map of France matching the locations of low emission industrial facilities - yellow dots - with geothermal resources in aquifers - deep sedimentary basins in blue. © BRGM




#### rage, where the CO2 is injected in supercritical form, in this case it is entirely dissolved in the brine of the aquifer. This removes the risks of a gas bubble forming underground, which could rise to the surface."

The impacts on the rock of injecting acid water and the resulting chemical reactions that depend on the hydrogeological characteristics of the environment have been digitally simulated and repeatedly tested at an experimental facility. The economic impact has also been investigated, in the case of a sugar mill and distillery in central France, and has demonstrated the viability of most of the scenarios simulated, thanks to the economic benefits of the heat recovered.

"The next stage", says C. Kervévan, "will be to implement a demonstration pilot on an industrial site. The first steps are already under way with the new "Pilot CO2-Dissolved" project financed by the Géodénergies scientific interest group".

POTENTIALLY COMPATIBLE LOW-EMISSION INDUSTRIAL

**SITES IN FRANCE** 



\* BGR (Germany), CFG Services, Geogreen, GeoRessources, LEO (France), Partnering in Innovation, Inc. (USA). \*\* Technology patented by Partnering in innovation, Inc. (USA).